
Elgar ReFlex Power™ Series

Modular AC/DC/Loads

Modular Programmable AC/DC/Loads Power System

- Truly Modular Design
- 100% Digital System
- Control up to 95 assets across 8 mainframes
- Control multiple AC and DC power supplies and loads in one or more mainframes
- Create "virtual assets"
- Highest Power Density
- World-wide AC or DC input







ReFlex Power™ is a high density, modular programmable power system providing DC, AC and electronic load assets all under control of a single controller. It provides a reconfigurable, flexible platform ideal for ATE and production test environments where RFP™ can provide programmable stimulus and bias power as well as programmable loads for the device(s) under test.

The EIA 4U high RFPTM Mainframe can hold up to 12 single-slot modules or combinations of single, dual and triple slot wide modules to configure (or reconfigure) the system for the particular requirements at hand. The mainframe can support up to 6 kW of output power.

Up to 8 mainframes, potentially up to 95 modules, can be controlled via a single controller. The controller communicates to the individual modules via a high speed proprietary bus protocol. The RFPTM controller communicates to the host controller via an Ethernet LAN connection designed in compliance with the LAN Extension for Instrumentation (LNTTM) standard, assuring interoperability and ease of integration.

Virtual Output Channels

By using the powerful ReFlex Power software, the modules can be combined via the controller in series or parallel groups, or series / parallel arrays to form new assets, or "virtual outputs." This can be accomplished "on the fly" within a test program, with no need to shut down and reconfigure modules.

This unique capability greatly extends the operating range of a ReFlex Power System, and establishes a new power stimulus paradigm. Virtual output channels reduce the overall asset count in any particular system, while increasing the range of voltage and currents available for UUT stimulus.

Virtual channels can be set up across mainframes, and multiple virtual channels can reside in a single mainframe or system.

By implementing this functionality in test systems or as part of an overall test strategy, users can reduce both up-front capital costs, as well as long term supply chain, logistics and support costs.

Available power modules include

Single slot, 330 Watt programmable DC supplies

- 16V, 20.6A
- 65V, 5.1A

Dual slot, 1kW programmable DC supplies

- 33V, 30A
- 50V, 20A
- 50V, 25A
- 120V, 8.3A
- 450V, 2.3A

Triple slot, 875 VA, single phase, programmable AC supply

- Dual range: 280Vrms, 3.5Arms
- Dual Range: 140Vrms, 7Arms

Triple slot, 500V, programmable electronic DC loads

- 15A, 375 Watt
- 30A, 750 Watt

AMETEK Programmable Power9250 Brown Deer Road
San Diego, CA 92121-2267
USA



ReFlex Power™ Applications

Rackmount ATE Systems

High power density, a large number of output channels and 16-bit resolution, all under the control of a single Ethernet controller, greatly simplifies ATE system integration. The wide variety of voltage and current combinations and power density, created by up to 12 separately programmable DC channels in a compact 4U system, makes RFP the most compact ATE power system on the market. Combining this with the RFP AC and load channels in the same chassis and under the same controller, RFP can elegantly satisfy your most demanding ATE system power stimulus requirements.

Product Development

Testing and burn-in of aircraft flight hardware, DC-DC converters, automotive electronics and semiconductor components are just a few applications currently being tested with RFP. From simple DC voltage set points and AC sine waves to complex waveforms and triggers, RFP keeps pace with your product development power stimulus challenges.

Aerospace Testing

ReFlex Power is ideal for testing all types of flight hardware and aircraft auxiliary systems. AC power modules can be operated in single or three phase mode, and expanded from 875 VA single phase to 2,625VA three phase, or even 5,250 VA. By combining variable frequency AC power signals from 45 to 5,000Hz with DC assets in a single 4U mainframe, most modern avionics power stimulus can be delivered.

Process Control

Whether you are driving magnets for controlling ion beams for the manufacture of semiconductors or driving a current through electrolyte for precise control of a plating process, RFP is your ideal process control choice. RFP's small footprint with flexible configuration of DC, AC and load modules can solve the most complex process control challenges.

Research

A research environment presents some of the most demanding requirements on your test instrumentation. RFP's flexible sequencing and triggering supports your research needs. All too often, equipment that meets the needs of your current project does not meet the needs of your next project. RFP with its modular design protects your capital assets. The RFP architecture allows you to change to different DC voltage and current combinations, add or subtract AC and load modules and parallel and phase-lock modules. This allows RFP to support all your current and future laboratory needs.



Key Features

- Modular
- Control up to 95 assets
- Control multiple AC and DC power supplies and loads in one mainframe
- · Create "virtual assets" on the fly
- Highest Power Density
- Simple integration
- Universal AC/DC input
- Reduced space and supply chain hassles
- Ease of integration
 - ° Trigger bus + DFI (DC)
- GUI (AC/DC)
 - ° Monitor
 - ° Bench use
 - Troubleshooting

Elgar ReFlex Power™ DC Power Modules

330 W / 1000 W / 1200 W

High Density Programmable DC Power Modules

16-450 V

- Near Linear Performance
- Truly Modular
- ≥0.95 PFC
- Digital control loop technology
- High Power Density (3.5 watts/cubic inch)
- "Virtual Assets" by:
 Series operation
 Parallel operation
 Combined operation with loads
- Precision Hardware & Software Triggers
- Simple integration

The DC power supplies of the ReFlex PowerTM (RFPTM) system include models rated at 330W, 1kW and 1.2kW. They are part of a modular family of power assets that integrate into the RFPTM Mainframe to provide a wide range of features, functionality, and extensive configurability and adaptability. The modules can be programmed to operate as standalone assets, or in combinations of parallel, series, and series/parallel groups to extend their voltage, current, and power ratings.

Safety, ease of integration and functionality are significantly enhanced by a variety of hardware interface lines. Available at the front panel of each module via a DB-9 connector, these include Direct Fault Interrupt (DFI), Remote Inhibit (RI) and Trigger IN / Trigger OUT signals.

Used together or individually, these signals can be utilized to improve system performance, increase test through-put, reduce system idle time and assure the highest level of safety for the Device Under Test.



The RFP™ system of DC power supplies brings true modularity to DC power assets, and makes possible a high degree of reconfigurability and adaptability through a mainframe-based architecture. The mechanical design is ruggedized for harsh environments, including mobile applications, as well as general-purpose industrial and laboratory rack-mount ATE.

The thermal design features integral, variable speed fans so the cooling performance scales with the complement of modules in the Mainframe and their output loading. This feature minimizes audible noise.

2.3-30 A





Universal AC/DC



ReFlex Power™ DC Power Modules : Specifications

DC Modules General Specifi	cations				
Regulation					
Steady State, Voltage Mode	0.01% of full-scale + 10mV (330W) and 0.03% of full-scale (1kW) for 10% line or 1	00% load change			
Transient, Voltage Mode	Less than 1% of full-scale excursion returning to steady state within 500 micro-sec	for 10% line change			
Current Mode	0.05% of fullscale (330W) and 0.1% of full-scale (1kW) for 10% line change				
Current Mode	Less than 0.1% of full-scale for 100% load change				
Remote Sense	Up to 3V load line drop. The drop in the load leads subtracts from the maximum vol	tage available for the load.			
Parallel	Up to six like modules.				
Series	Up to five like modules for 16V, 65V; Up to three like models for 33V, 50V, 120V, Float not to exceed 200V (16V, 33V, 50V, 120V), 300V (65V), 450V (450V).				
Sag/Surge/Hold Up		Sag to 65% of nominal for 450ms at full output power with AC input at ≥200VAC. Surge to 135% of nominal for 450ms at full output with AC input ≤230VAC. 10ms hold up at loss of input: 8ms hold up for 50V above 20A.			
Remote programming connector	9-pin D-sub	9-pin D-sub			
Output connector	Combination signal/power contact subminiature D (Output cables and Mating Cont	Combination signal/power contact subminiature D (Output cables and Mating Connector kits available)			
Trigger Latency	5 micro-seconds	5 micro-seconds			
DC Low Power					
Output Voltage	0-16V	0-65V			
Maximum Output Current	20.6A	5.1A			
Maximum Power	330W	330W			
Output rise/fall time	20msec	20msec 20msec			
Mainframe Slots	1	1 1			
Ripple / Noise					
RMS (20 Hz - 300 kHz)	5mV	6mV			

Programming Accuracy		
Voltage (0.05% of setpoint +)	8mV	32.5mV
Current (0.2% of setpoint +)	20mA	5.1mA
Resolution	0.47 mV/1.28 mA	1.9 mV/0.32 mA

18mV

25mV

Temperature Coefficient		
Voltage / C	1.6mV	6.5mV
Current /°C	5mA	1mA

DC High Power					
Output Voltage	0-33V	0-50V	0-50V	0-120V	0-450V
Maximum Output Current	30A	20A	25A*	8.3A	2.3A
Maximum Power	990W	1000W	1250W*	996W	1035W
Output rise/fall time	20msec	20msec	20msec	20msec	20msec
Mainframe Slots	2	2	2	2	2

RMS (20 Hz - 300 kHz)	15mV	20mV	20mV	20mV	40mV
Peak-Peak (20 Hz - 20 kHz)	60mV	75mV	75mV	75mV	200mV
Programming Accuracy					
Voltage (0.05% of setpoint +)	16.5mV	25mV	25mV	60mV	225mV

Current (0.2% of setpoint +)	30mA	20mA	25mA	25mA	2.3mA
Resolution	2 mV/1.9 mA	3 mV/1.6 mA	3 mV/1.6 mA	7 mV/0.6 mA	28 mV/0.19 mA
Temperature Coefficient					

Voltage / C	3.3mV	5mV	5mV	12mV	45mV
Current C	9mA	6mA	7.5mA	2.5mA	0.7mA
* 1350 Watt modula must have an AC Input voltage above 199 Var or DC input shave 210 DC. The Modula will not expect a helpy the required input line voltage					

¹²⁵⁰ Watt module must have an AC Input voltage above 188 Vac or DC input above 210vDC. The Module will not operate below the required input line voltage.

Peak-Peak (20 Hz - 20 kHz)

Ripple / Noise

All specifications are subject to change

Elgar ReFlex Power™ AC Power Modules

875 VA

High Density Programmable AC Power Modules

140-280 VAC

3.5-7 Arms

Universal

AC/DC

LX/ ETHERNET

- Single or multi-phase output
- Parallel operation up to 5250 VA, 3 phase
- 4.8 Crest factor
- Digital control loop technology
- Brown out protection to 65% of nominal input line
- Up to 875 VA
- 45 to 1200 Hz or 5000 Hz
- Universal AC/DC input via mainframe



Two frequency options are available to satisfy most avionics, commercial and industrial test requirements; 45Hz to 1200Hz or 45 to 5000Hz.

The module utilizes high-frequency power conversion for high efficiency to maximize power density and realize lightweight and small size. Weighing only 11.4 lb., a three phase 2625 VA power system weighs only 50lbs. and can be expanded to 5250 total VA in only 8U of rack elevation.

The thermal design features integral, variablespeed fans so that the cooling performance scales with the complement of modules in the Mainframe, and their output loading. This feature minimizes audible noise and airflow requirements.

The ReFlex PowerTM (RFPTM) system includes an AC power source rated at 875VA with two output voltage ranges, 0-140VAC and 0-280VAC. This AC source module is part of a modular family of power assets that integrate into the RFPTM Mainframe to provide a wide range of features, functionality and extensive configurability and adaptability. The AC module can be set up to operate as a standalone asset, in combinations of parallel or in multi-phase groups to extend their voltage, current, and power rating.

Safety, ease of integration and functionality are significantly enhanced by a variety of hardware interface lines. Available at the front panel of each module via a DB-9 connector, is Remote Inhibit (RI).

The RFP AC Power module provides a very robust output, with surge rating of 140% (7A to 10A) and a crest factor rating of 4.8:1.

ReFlex Power™ AC Power Modules : Specifications

AC Modules General Specifi	cations
Voltage / Current	140V Range 7A, not to exceed 875 VA, 10A maximum up to 125VAC, derated linearly to 8.93A at 140VAC, for 0.5 Seconds
Voltage / Current	280V Range 3.5A, not to exceed 875 VA, 5A maximum to 250VAC, derated linearly to 4.46 at 280VAC, for 0.5 Seconds
Frequency	45-1200 Hz, up to 5 kHz optional
Crest Factor	4.8 X FS rms current
RMS Regulation	100% Resistive Load effect or 10% line change from nominal Voltage Mode 0.1% of FS
Programming Accuracy	Voltage +/-(0.1% + .2%/kHz) of FS from 0.25% to 102% of range Current +/-(0.5% + 0.75%/kHz) of FS from 2% to 102% of range Frequency (0.01% + 0.01%/kHz) of setpoint
Programming Resolution	Voltage 0-140VAC 20mV, 0-280 40mV Current 5mA Frequency 0.1Hz thru 1kHz; 0.5Hz thru 5KHz
Temperature drift	Voltage .05% of FS per °C Current .05% of FS per °C
Distortion (Resistive Load)	<1% to 500Hz <2% to 2KHz <5% to 5KHz
Output DC Offset	0.1Vdc maximum
Efficiency	(72% - 1.4%/kHz) at full output power and 115VAC input, and no load on auxiliary output, typical
Noise	55dB below full scale, typical; RMS value measured with output at 50Hz and with a bandwidth from 10kHz to 20MHz
Power Factor	0.95 typical
Hold-up time	Dropout of AC input to zero for 10ms at full output power
Remote Sense	0.75Vrms per line Input
Overvoltage Protection	Range: 1.4% to 110% Accuracy: 2% of setpoint
Overcurrent Protection	Range: 0.4% to 106% Accuracy: 3% of setpoint
Auxiliary AC Output	Isolated, 0Vac to 31.6Vac, 2A max, tracks main output (140 Vac range) at 22.6% of output
Cooling	Forced air convection, req. 40CFM airflow at altitude and ambient temperature
Parallel	Up to 6. Must be adjacent.
Multi phase	Up to 6 Delta and wye loads are supported. Modules must be configured as wye sources (neutrals connected).
Phase Programming Range	0-360 degree; B-phase and C-phase with respect to A-phase; any module could be an A-Phase (the master); adjacent modules to the right of A-Phase would be B-Phase and C-Phase; counterclockwise phasor rotation is assumed, therefore the phase angle offset is lagging the master reference.
Phase Programming Accuracy	1 degree plus 1°/kHz for balanced resistive load measured with respect to A-phase, at 25 degree C, +/- 5 degree.
Remote programming connector	9-pin D-sub
Output connector	Combination signal/power contact subminiature D (Out cables and mating connector kits available)

All specifications are subject to change

Elgar ReFlex Power™ Load Modules

375-750 W

High Density Programmable Load Modules

500 V

• High Voltage (500V) Input

Digital control loop technology

• Two models: 375 W & 750 W

Up to 15 A or 30 A

• Parallel up to 8 automatically


Modular

• High Power Density

Simple integration

The High Power Active Load (HPAL) and the Low Power Active Load (LPAL) of the ReFlex Power™ (RFP™) system include models rated at 375 W and 750 W. They are part of a modular family of power assets that integrate into the RFP™ Mainframe to provide a wide range of features, functionality, and extensive configurability and adaptability. The modules could be set up to operate as standalone assets, or in combinations of parallel groups to extend their current, and power ratings.

Safety, ease of integration and functionality are significantly enhanced by a variety of hardware interface lines. Available at the front panel of each module via a DB-9 connector, is Remote Inhibit (RI).



The modules utilize FET active current sinks in modular form to get the flexibility of the two power ranges. The 375 W module is housed in a triple-width enclosure, and weighs 8.2 lb. The 750 W module is also triple-width, and weighs 12.9 lb.

Two modes of operation are available. Current mode up to 30A and resistive mode, programmable 0 to 5000 ohms in three ranges. In addition, each Active Load can be controlled independently with an analog signal to control or modulate the output with an external signal.

The thermal design features integral, variablespeed fans so that the cooling performance scales with the complement of modules in the Mainframe, and their output loading, minimizing the audible noise and the airflow requirements.

15-30 A





Universal AC/DC





ReFlex Power™ Load Modules : Specifications

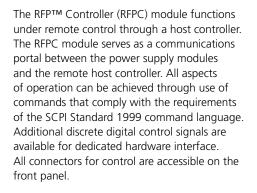
Physical	Size: 3 RFP Slots, Weight 7.5 lbs (375W); 10.4 lbs (750W)			
Connectors	DC Input and Sense: MS3106F-20-24S Remote Programming: 9 pin D-Sub (Output of	cables and mating connector available)		
Stability	<0.1% of FS after 8 hrs			
Temperature Drift	<0.05% of FS/°C			
Protection	Overvoltage: 525V ± 3%, Overcurrent: 20A ± 3% (375W), 40A ± 3% (750W) Overpower: 19-394W ± 5% (375W), 38 – 788W ± 5% (750W), Reverse Voltage: -1!	5V ± 1V		
Parallel Operation	Up to 8 modules.			
Noise	30mA (pk-pk), 20 Hz to 20 MHz bandwidth			
Programming Response Time	55ms			
Dynamic Response (10 - 90%/90 to 10%)	50μs			
Remote Sense	0.75V per source line			
Max Float Voltage	500Vdc any input terminal to chassis			
Cooling	Internal fans, require 110 CFM minimum airflow at altitude and ambient temperatu	ıre		
All specifications	25°±5°C.			
Digital Volt Meter				
Range	0-500V			
Resolution	33mV			
Accuracy	0.1% of FS			
Digital Amp Meter	375W	750W		
Range	0-15A	0-30A		
Resolution	0.9mA	1.8mA		
Accuracy	0.3% of FS	0.3% of FS		
Current Mode	375W	750W		
Range	0-15A	0-30A		
Resolution	0.9mA	1.8mA		
Digital Programming Accuracy	0.3% of FS	0.3% of FS		
Regulation	0.1% of FS for 100% load change	0.1% of FS for 100% load change		
Resistance Mode				
Range 1, Resolution	1-99Ω, 1Ω at Current ≥ 1% of FS			
Range 2, Resolution	100-1000Ω, 100Ω at Current ≥ 1% of FS			
Range 3, Resolution	1000-5000Ω, 1000Ω at Current ≥ 1% of FS			
Digital Programming Accuracy	5% of setpoint. Current ≥ 10% of FS			
Load Transient	60 msec to set point			
Analog Control (Current Mode				
Range	0 to 5V or 0 to 10V = FS			
Accuracy	0.3% of FS + digital accuracy	0.3% of FS + digital accuracy		
Bandwidth	8kHz @ -3dB			
DC Input Ratings	375W	750W		
Voltage	500V	500V		
Current	15A	30A		
Power	375W	750W		
Min Voltage, Full Load	3V	3V		


All specifications are subject to change


Elgar ReFlex Power™ System Controller

Programmable System Controller

The ReFlex Power™ (RFP™) System Controller (RFPC) provides a single command and status communication port for all power assets (power supplies and loads) within the RFP™ system. The RFP™ architecture is essentially a distributed processor system, and the role of the RFPC is command interpreter and redirector, plus manager of module status messages. The unique features of the RFP™ system of reconfigurablity and extensibility are made possible through the use of the latest in controls technology. An FPGAbased implementation uses VHDL, embedded processor cores for firmware based systems control, ARCnet™ inter-module communication and LAN system communications. The LAN network interface conforms to IEEE 802.3 standard, and is certified LXI class C compliant. Network transmission rates up to 100 Mbps conforming to 10 BASE-T and 100 BASE-TX specifications are supported.









Ethernet Controller General Specifications		
Modules Controlled	Modules in RFP Mainframe(s)	
Command Language	SCPI Standard 1997 command language via downloadable IVI Drivers	
Control Interface	To host: LXI class C Ethernet To Module: Proprietary high speed bus protocol	
Front Panel Switch	Standby switch, Disables output but does not disconnect the input power	
Front Panel Connectors	Interface Connector: Subminiature D - Female LAN: Ruggedized RJ45	
Input	Via RFP Chassis Hold-up time: 10ms	
Physical	Size: 1 RFP slot, 1.4" (35.6mm) W 6.75", (171.5mm) H 15" (381 mm) D Weight: 2.4 lbs	

ReFlex Power™ System: General System Specifications

Common	
Module Interface Backplane	Slot Positions: 12 slots Multi-module control interface
Configuration Guidelines	Up to 8 Chassis may be interconnected. Paralleled AC, DC and Load modules must be in adjacent slots and be like modules AC modules to be configured for multi-phase operation must be in adjacent slots.
Regulatory	Certified to UL 61010-1, CSA C22.2 No. 61010.1 and IEC/EN 61010-1. Compliance with EN61326 and FCC 21 CFR, Subpart J CE Mark is to EMC and LVD

Input	
Universal Input	AC 1 phase:115/120/200/208/230V ±10% AC 3 phase: 115/200 or 120/208V ±10% delta and wye AC 3 phase: 230/400V ±10% wye − neutral AC Voltage Range: 103.5V to 253V DC Voltage Range: 210V to 300V (314V for 2 sec.) Power Factor: ≥0.95
Frequency range	47Hz to 63Hz, DC
Input Connector	Amphenol, DL3102A24-10P
Mating Connector	Amphenol, DL3106A24-10P, Input cable and mating connector kits available

Environmental (Extended range available)			
Operating Temperature	-10° C to 50° C		
Storage Temperature	-40° C to 70 °C		
Humidity Range	95%, non-condensating		
Altitude	up to 2,000 M		
Shock and vibration	Class 3 Mil-PRF-28800F		

Physical : Module Sizes	
Dimensions Single Slot	1.4" (35.6mm) W - 6.75" (171.5mm) H - 15" (381 mm) D
Dimensions Dual Slot	2.8" (71.1) W - 6.75" (171.5mm) H - 15" (381 mm) D
Dimensions Triple Slot	4.2" (106.7mm) W - 6.75" (171.5mm) H - 15" (381 mm) D

The ReFlex Power System Mainframe consists of 12 fixed pitch "slots" for insertion of AC, DC or Active load modules and the Controller which are one, two, or three "slots" wide. Very compact in size, 4RU by 17.00" deep, the mechanical design is ruggedized for harsh environments including mobile applications as well as general-purpose industrial and laboratory rack-mount ATE.

The Mainframe connectors on the rear panel facilitate the connection to the AC mains and provide for extending the system to multiple frames, (up to eight). There are no active components in the mainframe, therefore, once installed, would not have to be uninstalled under normal circumstances. It also accommodates the easy populating of the user system with the various power assets. The mainframe also contains the proprietary RFP backplane.

Any RFP module can be installed in any slot(s) in the mainframe. In addition, there is no Slot 0 designated in the power system for the controller. It can be installed in any location depending on the users desired configuration.

The Mainframe is available in three versions. The basic rack mount version, which installs flush with the front of a cabinet, a version which is set back by 4.0" to allow for cable space at the front of the cabinet, and a version which removes the front panel mounting ears to facilitate installation in portable systems.

The setback version includes an optional removable front dress panel and a cable chase for installation on the bottom of the mainframe.



- Worldwide input voltage capability plus 270 VDC
- System input power connections
- Connectors for system expansion
- · No active components
- Power output up to 3600W / 6000W

All specifications are subject to change

ReFlex Power™ Series

Olania a Infamo etian				
Ordering Information				
Mainframe				
		/ersions (V 2 or V 3) must match in a single system. Firmware is NOT interoperable within a system. Operational functionality is backward compatible.		
Model Number	Description			
RFP-M0000-001-0000	12 Slot Basic Mainframe			
RFP-M0000-001-1E00	12 Slot Mainframe w/ 90 Degree AC Ir	nput Connector		
RFP-M0000-REC-0000	12 Slot Recessed Mainframe			
RFP-M0000-REC-1E00	12 Slot Recessed Mainframe w/ 90 De	gree AC Input Connector		
RFP-M0000-001-1J00	12 Slot Mainframe, No Rack Ears			
RFP-M0000-REC-2J00	12 Slot Mainframe w/ 90 Degree AC Ir	nput Connector, No Rack Ears		
Mainframe Options				
Model Number	Description Charlie Madela			
5380059-01	Chassis Slot Blanking Module			
AC Power Cords	2 M			
5380317-01 5380554-01	2 M unterminated Power Cord w/ mai			
5380555-01	M unterminated Power Cord for sing M unterminated Power Cord for sing			
5380556-01	2 M unterminated Power Cord for three			
AC Mating Connector Kit	2 W unterminated rower Cord for three	te phase 1207/2004, John Connection		
5380318-01	AC Input mainframe connector mate			
Chassis Interconnect Cables		cogether w/ one controller. Order one for every expansion chasses.		
Model Number	Description	ogether in the controller. Order the for every expansion chapters.		
5380054-01	Chassis Interconnect Cable 36 Inches	**		
5380054-02	Chassis Interconnect Cable 97 Inches			
5380054-03	Chassis Interconnect Cable 135 Inches			
Controller Modules				
Model Number		Description		
Legacy Version 2 Firmware	Version 3 Firmware	LXI Ethernet		
RFP-C1LAN-000-0000	RFP-C1LAN-000-001B	Standard		
RFP-C1LAN-000-1F00	RFP-C1LAN-000-1F1B	w/ Ext'd Operating Temp		
Controller Module Options	HIGHLY RECOMMEND purchasing opt			
Model Number	Description	ional output cashe		
5380441-01	Controller 15-pin Dsub 9 foot cable			
5380441-03	Controller 15-pin Dsub 9 foot cable (9	O degree hend)		
5380509-01		r (Don't order w/ cable (5380441-xx) above)		
5380269-01	Connector Mating Kit			
AC Power Modules	j			
	fine Firmware version. Module Firmware \	/ersions (V 2 or V 3) must match in a single system. Firmware is NOT interoperable within a system. Operational functionality is backward compatible.		
Model Number		Description		
Legacy Version 2 Firmware	Version 3 Firmware			
875VA, 140 / 280 VAC, 1.2KHz				
RFP-A301K-875-1G00	RFP-A301K-875-1G1B	875VA, 45-1.2kHz w/ Output Relay (1G)		
RFP-A301K-875-2D00	RFP-A301K-875-2D1B	875VA, 45-1.2kHz w/ Ext'd Oper. Temp (1F) + Output Relay (1G)		
RFP-A301K-875-1G1A	RFP-A301K-875-1G2A	875VA, 45-1.2kHz w/ Output Relay (1G) and Cal Cert (1A)		
RFP-A301K-875-2D1A	RFP-A301K-875-2D2A	875VA, 45-1.2kHz w/ Ext'd Oper. Temp (1F) + Output Relay. (1G)+Cal Cert (1A)		
875VA, 140 / 280 VAC, 5.0KHz				
RFP-A305K-875-1G00	RFP-A305K-875-1G1B	875VA, 45-1.2kHz w/ Output Relay (1G)		
RFP-A305K-875-2D00	RFP-A305K-875-2D1B	875VA, 45-1.2kHz w/ Ext'd Oper. Temp (1F) + Output Relay (1G)		
RFP-A305K-875-1G1A				
DED 420EK 075 2544	RFP-A305K-875-1G2A	875VA, 45-1.2kHz w/ Disconnect Relay (1G) and Cal Cert (1A)		
RFP-A305K-875-2D1A	RFP-A305K-875-1G2A RFP-A305K-875-2D2A	875VA, 45-1.2kHz w/ Disconnect Relay (1G) and Cal Cert (1A) 875VA, 45-1.2kHz w/ Ext'd Oper. Temp (1F) + Output Relay. (1G)+Cal Cert (1A)		
AC Module Options		875VA, 45-1.2kHz w/ Ext'd Oper. Temp (1F) + Output Relay. (1G)+Cal Cert (1A)		
	RFP-A305K-875-2D2A	875VA, 45-1.2kHz w/ Ext'd Oper. Temp (1F) + Output Relay. (1G)+Cal Cert (1A)		
AC Module Options	RFP-A305K-875-2D2A HIGHLY RECOMMEND purchasing opt	875VA, 45-1.2kHz w/ Ext'd Oper. Temp (1F) + Output Relay. (1G)+Cal Cert (1A)		
AC Module Options Model Number	RFP-A305K-875-2D2A HIGHLY RECOMMEND purchasing opt Description	a75VA, 45-1.2kHz w/ Ext'd Oper. Temp (1F) + Output Relay. (1G)+Cal Cert (1A) ional output cable		
AC Module Options Model Number 5380450-01	RFP-A305K-875-2D2A HIGHLY RECOMMEND purchasing opt Description AC 9 foot output cable	875VA, 45-1.2kHz w/ Ext'd Oper. Temp (1F) + Output Relay. (1G)+Cal Cert (1A) ional output cable		
AC Module Options Model Number 5380450-01 5380450-03	RFP-A305K-875-2D2A HIGHLY RECOMMEND purchasing opt Description AC 9 foot output cable AC 9 foot output cable - 90 degree be	af SryA, 45-1.2kHz w/ Ext'd Oper. Temp (1F) + Output Relay. (1G)+Cal Cert (1A) ional output cable Ind for shorter bend radius		
AC Module Options Model Number 5380450-01 5380450-03 5380443-01	RFP-A305K-875-2D2A HIGHLY RECOMMEND purchasing opt Description AC 9 foot output cable AC 9 foot output cable - 90 degree be Module 9-pin D-sub 9 foot cable Module 9-pin D-sub 9 foot cable (90 c	nd for shorter bend radius		

Ordering Information			
DC Modules			
_	er define Firmware version. Module Firmwa	re Versions (V 2 or V 3) must match in a single system. Firmware is NOT interoperable within a system. Operational functionality is backward compatible.	
Model Number		Description	
Legacy Version 2 Firmware	Version 3 Firmware		
16 Volts, 330w			
RFP-D1016-021-1G00	RFP-D1016-021-1G1B	16Vdc, 20.6A, w/ Output Relay (1G)	
RFP-D1016-021-2D00	RFP-D1016-021-2D1B	16Vdc, 20.6A, w/ Output Relay (1G) + Ext'd Oper. Temp. (1F)	
RFP-D1016-021-1G1A	RFP-D1016-021-1G2A	16Vdc, 20.6A, w/ Output Relay (1G) + Cal Cert (1A)	
RFP-D1016-021-2D1A	RFP-D1016-021-2D2A	16Vdc, 20.6A, w/ Output Relay (1G) + Ext'd Oper. Temp. (1F)+Cal Cert (1A)	
65 Volts, 330w			
RFP-D1065-5A1-1G00	RFP-D1065-5A1-1G1B	65Vdc, 5.1A, w/ Output Relay (1G)	
RFP-D1065-5A1-2D00	RFP-D1065-5A1-2D1B	65Vdc, 5.1A, w/ Output Relay (1G) + Ext'd Oper. Temp. (1F)	
RFP-D1065-5A1-1G1A	RFP-D1065-5A1-1G2A	65Vdc, 5.1A, w/ Output Relay (1G) + Cal Cert (1A)	
RFP-D1065-5A1-2D1A	RFP-D1065-5A1-2D2A	65Vdc, 5.1A, w/ Output Relay (1G) + Ext'd Oper. Temp. (1F)+Cal Cert (1A)	
33 Volts, 1000w			
RFP-D2033-030-1G00	RFP-D2033-030-1G1B	33Vdc, 30A, w/ Output Relay (1G)	
RFP-D2033-030-2D00	RFP-D2033-030-2D1B	33Vdc, 30A, w/ Output Relay (1G) + Ext'd Oper. Temp. (1F)	
RFP-D2033-030-1G1A	RFP-D2033-030-1G2A	33Vdc, 30A, w/ Output Relay (1G) + Cal Cert (1A)	
RFP-D2033-030-2D1A	RFP-D2033-030-2D2A	33Vdc, 30A, w/ Output Relay (1G) + Ext'd Oper. Temp. (1F)+Cal Cert (1A)	
50 Volts, 1000w		,	
RFP-D2050-020-1G00	RFP-D2050-020-1G1B	50Vdc, 20A, w/ Output Relay (1G)	
RFP-D2050-020-1G00	RFP-D2050-020-1G1B	50Vdc, 20A, w/ Output Relay (1G) 50Vdc, 20A, w/ Output Relay (1G) + Ext'd Oper Temp. (1F)	
RFP-D2050-020-1G1A	RFP-D2050-020-1G2A		
		50Vdc, 20A, w/ Output Relay (1G) + Cal Cert (1A)	
RFP-D2050-020-2D1A	RFP-D2050-020-2D2A	50Vdc, 20A, w/ Output Relay (1G) + Ext'd Oper. Temp. (1F)+Cal Cert (1A)	
	ate w/ AC input at 188 Vac or above)		
RFP-D2050-025-1G00	RFP-D2050-025-1G1B	50Vdc, 25A, w/ Output Relay (1G)	
RFP-D2050-025-2D00	RFP-D2050-025-2D1B	50Vdc, 25A, w/ Output Relay (1G) + Ext'd Oper. Temp. (1F)	
RFP-D2050-025-1G1A	RFP-D2050-025-1G2A	50Vdc, 25A, w/ Output Relay (1G) + Cal Cert (1A)	
RFP-D2050-025-2D1A	RFP-D2050-025-2D2A	50Vdc, 25A, w/ Output Relay (1G) + Ext'd Oper. Temp. (1F)+Cal Cert (1A)	
120 Volts, 1000w			
RFP-D2120-8A3-1G00	RFP-D2120-8A3-1G1B	120Vdc, 8.3A, w/ Output Relay (1G)	
RFP-D2120-8A3-2D00	RFP-D2120-8A3-2D1B	120Vdc, 8.3A, w/ Output Relay (1G) + Ext'd Oper. Temp. (1F)	
RFP-D2120-8A3-1G1A	RFP-D2120-8A3-1G2A	120Vdc, 8.3A, w/ Output Relay (1G) + Cal Cert (1A)	
RFP-D2120-8A3-2D1A	RFP-D2120-8A3-2D2A	120Vdc, 8.3A, w/ Output Relay (1G) + Ext'd Oper. Temp. (1F)+Cal Cert (1A)	
450 Volts, 1000w			
RFP-D2450-2A3-1G00	RFP-D2450-2A3-1G1B	450Vdc, 2.3A, w/ Output Relay (1G)	
RFP-D2450-2A3-2D00	RFP-D2450-2A3-2D1B	450Vdc, 2.3A, w/ Output Relay (1G) + Ext'd Oper. Temp. (1F)	
RFP-D2450-2A3-1G1A	RFP-D2450-2A3-1G2A	450Vdc, 2.3A, w/ Output Relay (1G) + Cal Cert (1A)	
RFP-D2450-2A3-2D1A	RFP-D2450-2A3-2D2A	450Vdc, 2.3A, w/ Output Relay (1G) + Ext'd Oper. Temp. (1F)+Cal Cert (1A)	
DC Module Options	HIGHLY RECOMMEND purchasing	optional output cable	
Model Number	Description		
5380444-01	16Vdc 9 foot output cable		
5380444-03	16Vdc 9 foot output cable - 90 deg	gree bend for shorter bend radius	
5380445-01	65Vdc 9 foot output cable		
5380445-03	65Vdc 9 foot output cable - 90 deg	aree bend for shorter bend radius	
5380446-01	33Vdc/50Vdc 9 foot output cable	,	
5380446-03		90 degree bend for shorter bend radius	
5380453-01	120Vdc 9 foot output cable	So degree seria for silviter seria radias	
	•	pages hand for charter hand radius	
5380453-03	120Vdc 9 foot output cable - 90 de	rgice benu noi snoitei benu idulus	
5380447-01	450Vdc 9 foot output cable	pages hand for charter hand radius	
5380447-03	450Vdc 9 foot output cable - 90 de	rgree venu ioi snorter venu radius	
5380443-01		Module 9-pin D-sub 9 foot cable	
5380443-03	Module 9-pin D-sub 9 foot cable (9		
5380508-01		or (Don't order w/ cable (5380443-xx) above)	
5380270-01	16Vdc Connector Mating Kit		
5380270-02	65Vdc Connector Mating Kit	65Vdc Connector Mating Kit	
5380271-01	33Vdc/50Vdc Connector Mating Kit		
5380271-03	120 Vdc Connector Mating Kit		
5380271-02	450Vdc Connector Mating Kit		

Ordering Information					
Load Modules					
The last two digits of the Part Number	The last two digits of the Part Number define Firmware version. Module Firmware Versions (V 2 or V 3) must match in a single system. Firmware is NOT interoperable within a system. Operational functionality is backward compatible.				
Model Number		Description			
Legacy Version 2 Firmware	Version 3 Firmware				
375w Load					
RFP-L3500-375-1G00	RFP-L3500-375-1G1B	500Vdc, 15A w/ Output Relay (1G)			
RFP-L3500-375-2D00	RFP-L3500-375-2D1B	500Vdc, 15A w/ Ext'd Oper. Temp (1F) + Output Relay (1G)			
RFP-L3500-375-1G1A	RFP-L3500-375-1G2A	500Vdc, 15A w/ Output Relay (1G) and Cal Cert (1A)			
RFP-L3500-375-2D1A	RFP-L3500-375-2D1B	500Vdc, 15A w/ Ext'd Oper. Temp (1F) + Output Relay (1G)+Cal Cert (1A)			
750w Load					
RFP-L3500-750-1G00	RFP-L3500-750-1G1B	500Vdc, 30A w/ Output Relay (1G)			
RFP-L3500-750-2D00	RFP-L3500-750-2D1B	500Vdc, 30A w/ Ext'd Oper. Temp (1F) + Output Relay (1G)			
RFP-L3500-750-1G1A	RFP-L3500-750-1G2A	500Vdc, 30A w/ Output Relay (1G) and Cal Cert (1A)			
RFP-L3500-750-2D1A	RFP-L3500-750-2D2A	500Vdc, 30A w/ Ext'd Oper. Temp (1F) + Output Relay (1G)+Cal Cert(1A)			
Load Module Options	HIGHLY RECOMMEND purchasing op	tional output cable			
Model Number	Description				
5380452-01	DC Loads 9 foot output cable	DC Loads 9 foot output cable			
5380443-01	Module 9-pin D-sub 9 foot cable	Module 9-pin D-sub 9 foot cable			
5380443-03	Module 9-pin D-sub 9 foot cable (90	Module 9-pin D-sub 9 foot cable (90 degree bend)			
5380508-01	Module interlock shorting connector (Don't order w/ cable (5380443-xx) above)				
5380273-01	DC Load Connector Mating Kit	DC Load Connector Mating Kit			

Notes	
Notes	
	-
	_
	4
	4
	-
	\dashv
	_
	\dashv
	-
	-
	_
	_
	_
	\Box
	\dashv
	_
	_
	-
	_
	\dashv
	_
	-
	\dashv
	_
	\dashv
	\perp
	-
	\dashv
	_